

Playhouses

J256

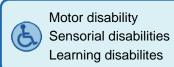






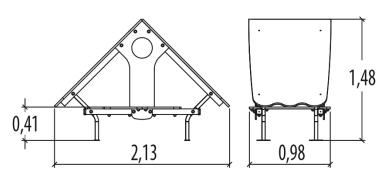


1 = 2,12m 2 = 0,98m 3 = 1,48m











5



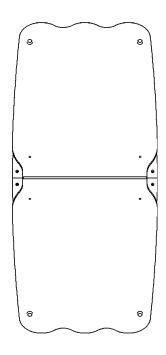












Installation of equipment

Impact area =

Impact area Free space

